## PA730



#### **FEATURES**

- Extends 14.46" (367mm) from the wall
- Retracts to 2.42" (61mm) to save space
- Integrated cable management keeps cables and cords out of the way
- One-Touch™ tilt mechanism offers ±35° of tilt angle adjustment
- ±5° of roll for post-installation display leveling
- Up to ±90° of swivel
- VESA® 75 and 100mm compliant
- **UL** listed

# **Universal Articulating Wall Arm**

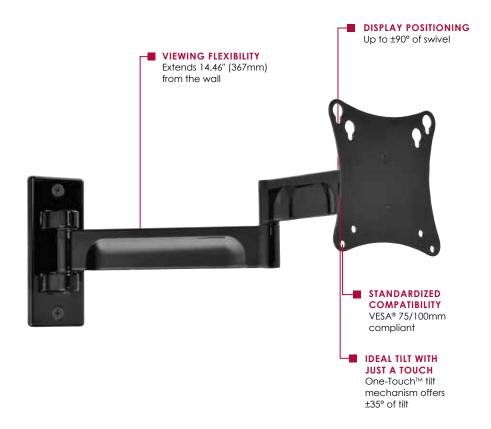
for 10"-29" Displays

It's easy to get the best viewing position when you can effortlessly pull out the display from the wall, position it in almost any direction, even turn it around corners and then smoothly return it to the wall when finished. Level the display at any time, even after installation, for that picture perfect end result. Never worry about cables and cords getting in the way; cable management delivers a clean clutter-free look to any installation.



Display size: 10"-29"







One-Touch™ tilt allows adjustment of ±35° without the use of tools



Integrated cable management

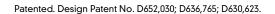














**PA730** 

Universal Articulating Wall Arm for 10"-29" Displays

# **Product Specifications**

	DIMENSIONS (W x H x D)	PRODUCT WEIGHT	LOAD CAPACITY	FINISH	AVAILABLE COLORS
PA730	8.58" x 7.04" x 2.42"-14.46" (218 x 179 x 61-367mm)	1.35lb (.61kg)	25lb (11kg)	Scratch resistant fused epoxy	Gloss black

# **Package Specifications**

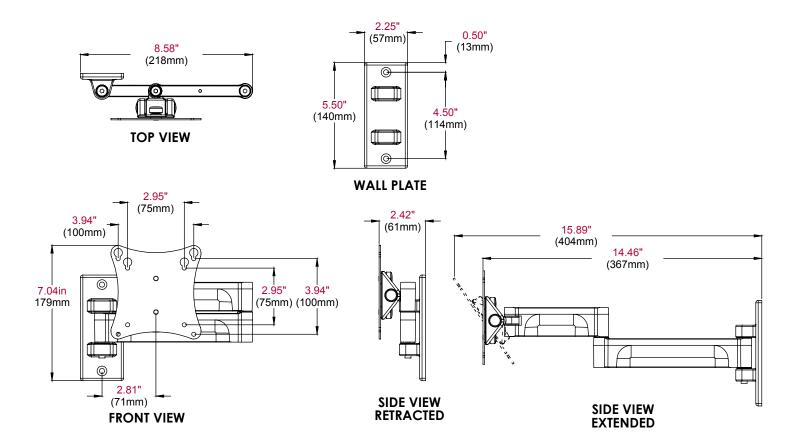
	PACKAGE SIZE (W x H x D)	PACKAGE SHIP WEIGHT	PACKAGE UPC CODE	PACKAGE CONTENTS	UNITS IN PACKAGE
PA730	10.375" x 7.125" x 2.625" (264 x 181 x 67mm)	2.82lb (1.3kg)	735029255017	Mount with VESA® 75 and 100 adaptor plate, all necessary mounting and display attachment hardware	1

#### **Accessories**

ACC918: Security Fasteners

WSP700: Metal Stud Wall Plate for 16" Center Metal Studs
WSP701: Metal Stud Wall Plate for 20" and 24" Center Metal Studs

All dimensions = inch (mm)



### ARCHITECTS SPECIFICATIONS

The Universal Articulating Wall Arm shall be a Peerless-AV model PA730 and shall be located where indicated on the plans.

It shall feature scratch resistant black or silver fused epoxy finish.

Assembly and installation shall be done according to instructions provided by the manufacturer.

Peerless Industries, Inc. ■ 2300 White Oak Circle ■ Aurora, IL 60502 ■ (800) 865-2112 ■ (630) 375-5100 ■ Fax: (800) 359-6500 ■ peerless-av.com



